
Stack Racing Chrome Mustang Strut Tower Brace (05-10 GT/V6) -Installation Instructions




Please read through the instructions carefully before starting this project. Take the time to get all the materials together as well as all the safety equipment.

Tools Required

• 3/8" Drive Ratchet and 13mm Socket or 13mm Wrench


Installation:

1. Remove eight strut mount nuts as shown below with a 13mm socket or wrench.





2. Place strut bar over strut mount studs and re-install 13mm nuts removed in Step 1.





Installation instructions provided by Stack Racing

Find more how-tos, instructions and videos at <u>www.americanmuscle.com</u>!