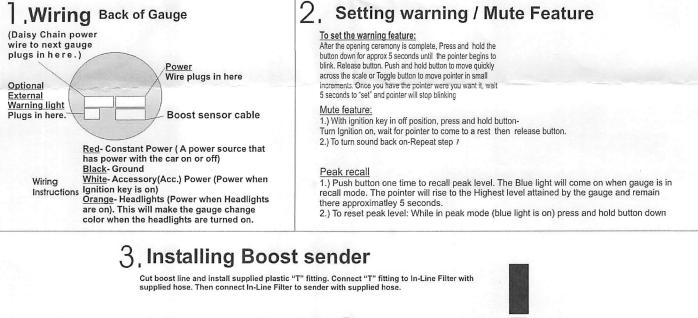
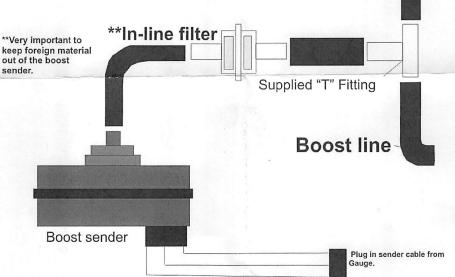
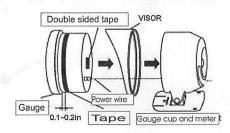
## Prosport Inc. Premium Boost Gauge Amber/White Display (270° Scale)





## Lighting Diagram

| Day Time | Night Time | Installation   |
|----------|------------|--|
| White    | White      | White — Connect to acc. Power<br>Amber — Do not connect          |
| Amber    | Amber      | White — Do not connect<br>Amber — Connect to acc. Power          |
| White    | Amber      | White — Connect to acc. Power<br>Amber — Connect to parking lamp |
| Amber    | White      | Amber — Connect to acc. Power<br>White — Connect to parking lamp |



## WWW.PROSPORTGAUGES.COM

